

SELF-CLOSING GATE



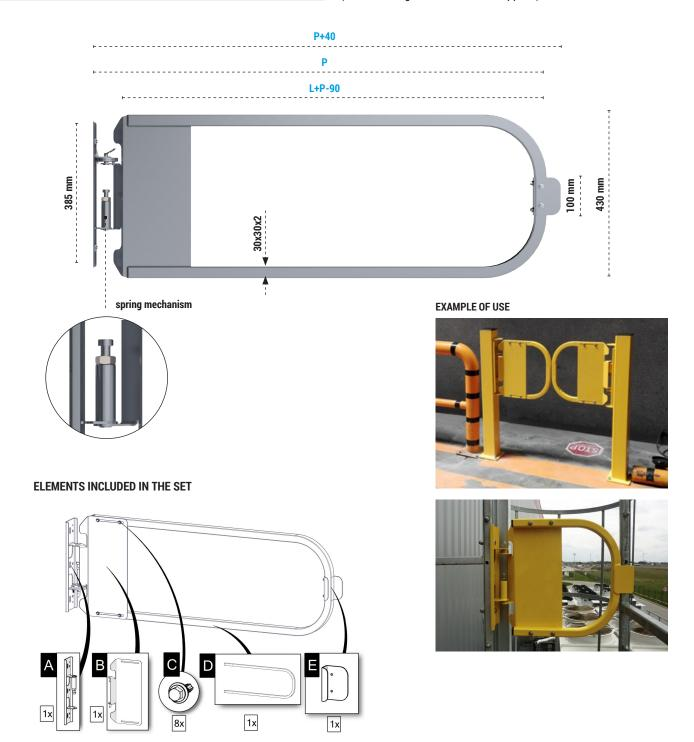
## **TECHNICAL DATA**

Material:	stainless steel + powder coated
Weight:	8 kg / 1.200 mm
Dimensions:	1100 x 426 mm

## **DESCRIPTION**

The AT 241 self-closing gate is a functional device enabling safe use of ladders, eg on silos or separating transitions in different locations.

- P Space required for security
- L Length to which the gate should be shortened before assembly (1200 mm length is the standard supplied).

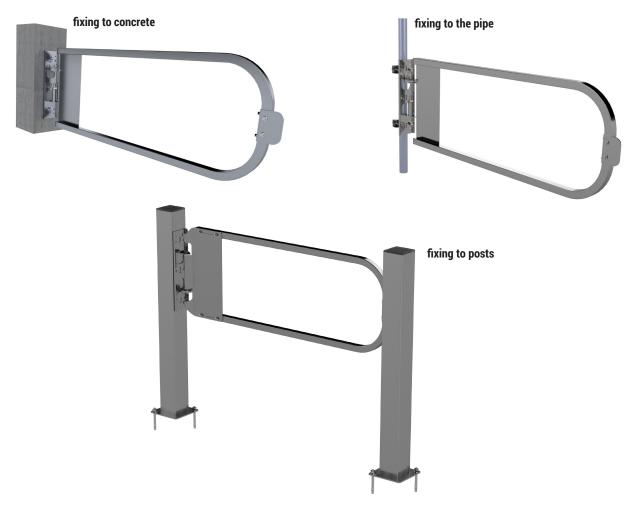




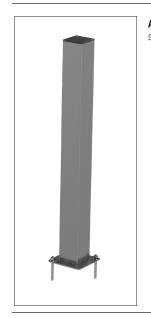
SELF-CLOSING GATE



## **EXAMPLE OF USE OF SELF-CLOSING GATE AT 241**



## **ELEMENTS OF THE SET ARE AVAILABLE SEPARATELY**



AT241 003 support post



AT241 002 stainless steel clamp



self drilling screws 5 x 25 mm



AT241 004 blocking plate



segmented anchors Hilti HST2 M12 x 115/20

WWW.PROTEKT.COM.PL